

Portfolio Managers' Views

03 October 2022FUND MANAGEMENT DEPARTMENT

MALAYSIA & REGIONAL

The Week in Review (26-30 Sep 2022) & Our Managers' Views

- **USDMYR:** We expect the MYR to continue weakening against the USD until Bank Negara Malaysia increases its Overnight Policy Rate. Aggressive hikes of the US Fed Funds Rate caused US bond yields to increase. This caused the yield spread between Malaysia and US 10 year government bond to shrink by 70% YTD to 0.6% (10 year average is 1.5%). The narrow yield spread induced more fund outflows from Malaysia, in turn weakening the MYR against the USD.
- **Rising geopolitical tensions:** During the week, geopolitical tensions intensified as gas pipelines leading from Russia into other European countries were rumoured to be sabotaged. The pipeline damage will likely prolong the the absence of gas exports into Europe from Russia which was halted in Early Sept-22. We expect regional markets to trade cautiously until this resolves. The United Nations (UN) Security Council is expected to meet on Friday to discuss the matter.
- **Gas supply worries:** We remain invested in a local gas producer as global gas supply tightens. The Australian Government signed a deal with its local gas suppliers to ensure Australians will have reliable and affordable gas supply. This comes as fears of gas shortages mount, stemming from a potential shortage in Europe as we approach winter. However, this would only be an issue if Europe experiences a harsher than usual winter. We are invested to benefit from higher regional gas prices.
- **Technology Demand Slowdown:** We reiterate our Underweight call on the Technology sector as macro headwinds persist. TSMC (the global leader in chip manufacturing) indicated that 2023 orderbooks had been cut. Similarly, its key customer Apple Inc. ditched its plan to increase production of the new iPhone 14 as demand weakened. Micron also guided on a demand slowdown for 4Q22. We expect the weakness to have a spillover effect to other companies within the supply chain.
- Construction foreign labour shortage: We trim our holdings in the construction sector as labour shortages persist and macro headwinds mount. Construction associations have urged the PM to intervene with the prolonged labour shortage. The issue coupled with work delays from COVID, higher material prices and interest rates are forcing contractors to prematurely terminate their contracts. We expect these headwinds and the upcoming elections to weigh on the sector's outlook.
- **Consumer:** We are bullish on consumer staples as their products have more resilient demand. We prefer Malaysia's consumer staples over consumer discretionary as people tend to down trade and spend on necessities during economic downturn. We favour low gearing companies that export their products as their earnings will benefit from stronger USD and are less impacted by higher interest rate.

For l

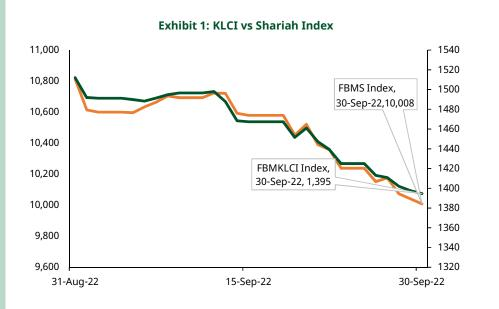
MALAYSIA & REGIONAL (cont')

7

Valuation: KLCI valuations are more attractive after falling from the fear of recession. We maintain our view that the KLCI continues to remain cheap at a 2022 price-earnings ratio ("PER") of 13.51x (–1.5 standard deviation, below its 5Y average of 16.06x). Its price-to-book ratio of 1.36x (below the 5Y average of 1.54x), dividend yield of 4.38% (above its 5Y average of 3.65%).

MALAYSIA MARKET REVIEW

Markets weighed down by aggressive Fed rate hike trajectory



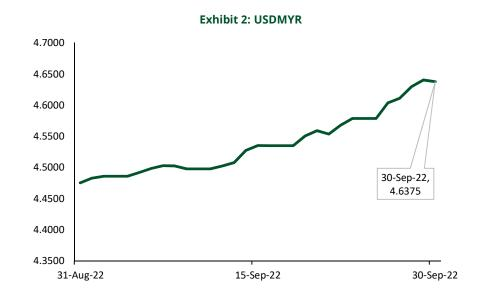
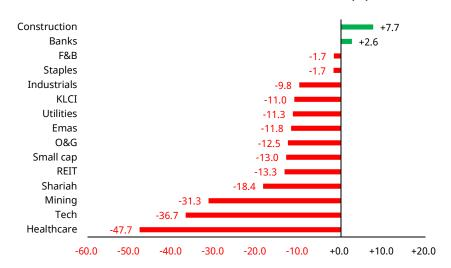


Exhibit 3: Sector Performances Week-to-Date (%)



Exhibit 4: Sector Performances Year-to-Date (%)



MALAYSIA VALUATIONS

Remains attractive historically and versus the region





Exhibit 6: KLCI's 2022 Price-Earnings Ratio (PER, x)



Exhibit 7: KLCI's Price-to-Book Ratio (PBR, x)



Exhibit 8: KLCI's Dividend Yield (DY, %)



Source: Bloomberg, based on consensus estimates

REGIONAL MARKETS REVIEW

Markets weighed down by aggressive Fed rate hike trajectory





Korea -28.8

Taiwan -28.9

AXIP -29.3

-21.2

Exhibit 2: Country Performances Year-to-Date (%)

-1.9

India

ASEAN

China

-35.0

-30.0

-25.0

Hong Kong

Exhibit 3: Sector Performances Week-to-Date (%)



Exhibit 4: Sector Performance Year-to-Date (%)

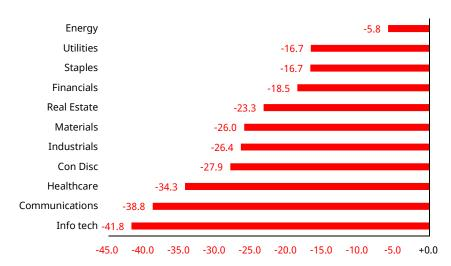
-20.0

-15.0

-10.0

-5.0

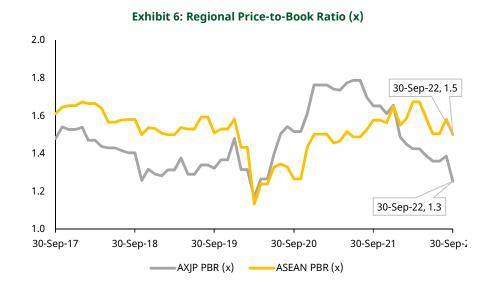
+0.0

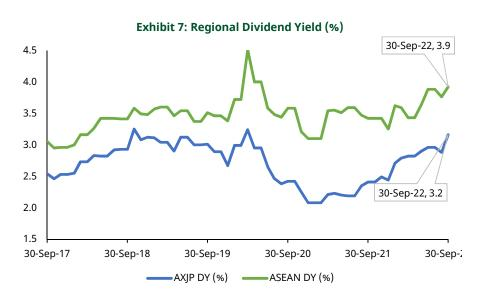


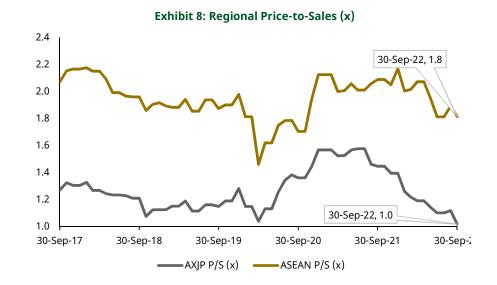
REGIONAL VALUATIONS

Markets weighed down by aggressive Fed rate hike trajectory



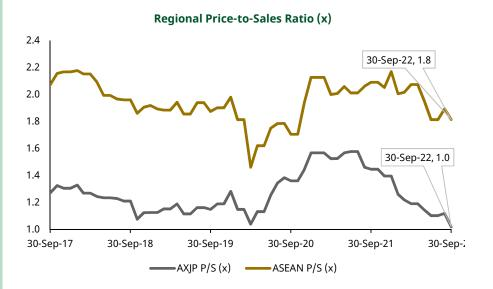


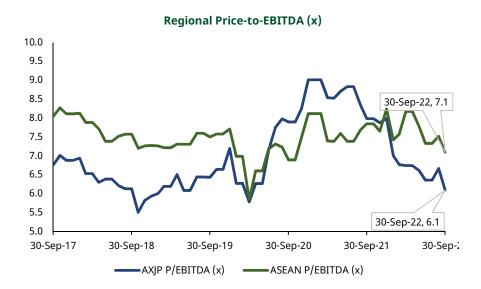


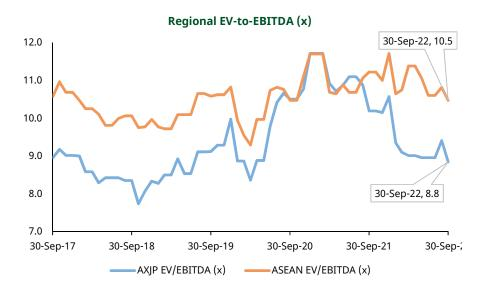


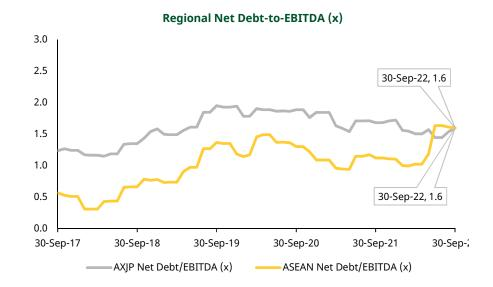
07

Asian Markets: Valuation (cont')









FOREIGN FUND FLOWS

Year-to-date, Malaysia is the third-highest recipient of net flows into ASEAN

Exhibit 9: Selected ASEAN Equity Markets (Net USD mil)

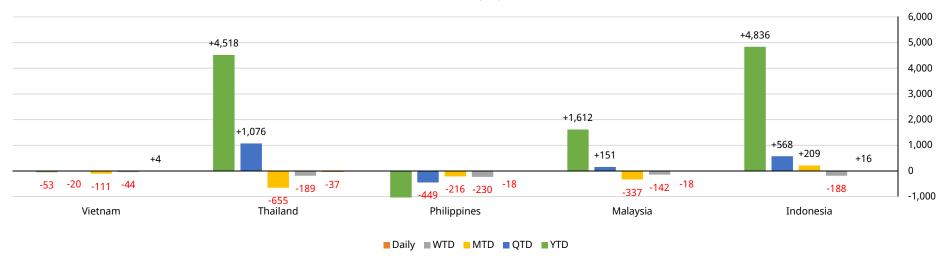
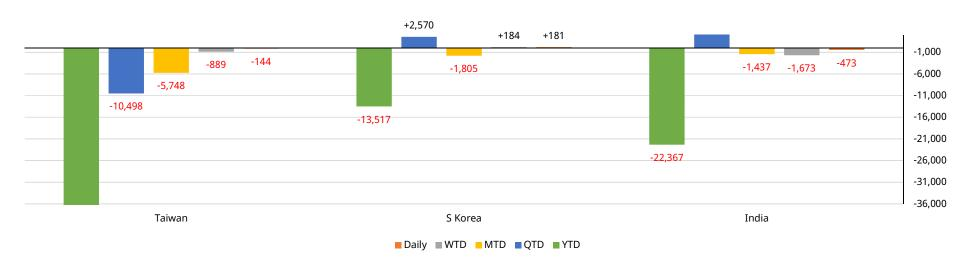


Exhibit 10: Selected North and West Asian Markets (Net USD mil)



09

DISCLAIMER

This document is prepared for general circulation and for information purposes only and under no circumstances should it be considered or intended as an offer to sell or a solicitation of an offer to buy the securities referred to herein. Investors should note that values of such securities, if any, may fluctuate and that each security's price or value may rise or fall. Opinions or recommendations contained herein are in form of technical ratings and fundamental ratings. Fundamental ratings include various financial data from the income statement, balance sheet, and cash flow statement items such as sales, profit, all important ratios, cash flows, working capital, cash conversion cycle and etc. over the past quarters and years. Technical ratings may differ from fundamental ratings as technical valuations apply different methodologies and are purely based on price and volume-related information extracted from the relevant jurisdiction's stock exchange in the equity analysis. Accordingly, investors' returns may be less than the original sum invested. Past performance is not indicative of future performance. This document is not intended to provide personal investment advice and does not take into account the specific investment objectives, the financial situation and the particular needs of persons who may receive or read this document. Investors should therefore seek financial, legal and other advice regarding the appropriateness of investing in any securities or the investment strategies discussed or recommended in this document. The information contained herein has been obtained from sources believed to be reliable but such sources have not been independently verified by Astute Fund Management Berhad ("AFMB") (formerly known as Apex Investment Services Berhad) and consequently no representation is made as to the accuracy or completeness of this document by AFMB and it should not be relied upon as such. Accordingly, AFMB and its officers, directors, associates, connected parties and/or employees (collectively, "Representatives") shall not be liable for any direct, indirect or consequential losses or damages that may arise from the use or reliance of this document. Any information, opinions or recommendations contained herein are subject to change at any time, without prior notice. This document may contain forward-looking statements which are often but not always identified by the use of words such as " anticipate", "believe", "estimate", intend", "plan", " expect", "forecast", "predict" and "project" and statements that an event or result "may", "will", "can", "should", "could " or "might" occur or be achieved and other similar expressions. Such forward-looking statements are based on assumptions made and information currently available to us and are subject to certain risks and uncertainties that could cause the actual results to differ materially from those expressed in any forward-looking statements. Readers are cautioned not to place undue relevance on these forward looking statements. AFMB expressly disclaims any obligation to update or revise any such forward-looking statements to reflect new information, events or circumstances after the date of this publication or to reflect the occurrence of unanticipated events. AFMB and its officers, directors and employees, including persons involved in the preparation or issuance of this document, may, to the extent permitted by law, from time to time participate or invest in financing transactions with the issuer(s) of the securities mentioned in this document, perform services for or solicit business from such issuers, and/or have a position or holding, or other material interest or effect transactions, in such securities or options thereon, or other investments related thereto. In addition, it may make markets in the securities mentioned in the material presented in this document. One or more directors, officers and/or employees of AFMB may be a director of the issuers of the securities mentioned in this document to the extent permitted by law. This document is prepared for the use of AFMB clients, consultants or Representatives and may not be reproduced, altered in any way, transmitted to, copied or distributed to any other party in whole or in part in any form or manner without the prior express written consent of AFMB. AFMB and its Representatives accepts no liability whatsoever for the actions of third parties in this respect. This document is not directed to or intended for distribution to or use by any person or entity who is a citizen or resident of or located in any locality, state, country or other jurisdiction where such distribution, publication, availability or use would be contrary to law or regulation. This document is for distribution only under such circumstances as may be permitted by applicable law. The securities described herein may not be eligible for sale in all jurisdictions or to certain categories of investors. Without prejudice to the foregoing, the reader is to note that additional disclaimers, warnings or qualifications may apply based on geographical location of the person or entity receiving this document.

This document has not been reviewed by the Securities Commission Malaysia ("SC"), Federation of Investment Managers Malaysia ("FIMM") and Employees Provident Fund ("EPF"). The SC, FIMM and EPF are not liable for this document and are not in any way associated with this document. The SC, FIMM and EPF are not responsible for the contents herein and do not make any representation on the accuracy or completeness of this document, either in whole or in part.

Data, charts and news sources are derived from Bloomberg. Portfolio Managers' Views are from Astute Fund Management Berhad.